

# Local Agency Formation Commission of Napa County Subdivision of the State of California

1030 Seminary Street, Suite B Napa, California 94559 Phone: (707) 259-8645 Fax: (707) 251-1053 www.napa.lafco.ca.gov

We Manage Local Government Boundaries, Evaluate Municipal Services, and Protect Agriculture

Agenda Item 7a

**TO:** Local Agency Formation Commission

**PREPARED BY:** Brendon Freeman, Analyst

**MEETING DATE:** December 1, 2014

**SUBJECT:** Financial Audit for Fiscal Year Ending June 30, 2014

#### RECOMMENDATION

Receive and file the financial audit report (Attachment One).

#### **SUMMARY**

Gallina, LLP was retained to conduct an independent audit of the agency's financial statements for the 2013-2014 fiscal year. Gallina completed its audit in September 2014 and found no material misstatements. The audit also found no instances of significant or unusual changes in reporting practices and does not include any suggestions for improvements. A copy of the audit is attached.

Gallina's audit provides an unqualified opinion the Commission's financial statements for the 2013-2014 fiscal year are reliable representations of the agency's financial position as of June 30, 2014. This "clean" opinion affirms the Commission maintains an effective level of internal control in managing its financial records and transactions which helps to ensure maximum accountability with respect to the agency's use of public funds. The audit also affirms that the Commission is in relatively strong financial position given it finished the fiscal year with an unrestricted fund balance of \$188,397 an amount representing over two-fifths of the agency's current operating expenses.

An attached chart depicts changes in the Commission's audited fund balance for the past 13 years, beginning in 2001-2002.

#### **ATTACHMENTS**


- 1) Local Agency Formation Commission Audit Report for the Year Ended June 30, 2014
- 2) Communications Letter From Gallina, LLP to the Commissioners
- 3) LAFCO Financial Summary Chart



**AUDIT REPORT** 

FOR THE YEAR ENDED JUNE 30, 2014






# Audit Report For the Year Ended June 30, 2014

# TABLE OF CONTENTS


	<u>Page</u>
Commission Membership	i
Financial Section	
Independent Auditor's Report	1-2
Management's Discussion and Analysis	3-7
Basic Financial Statements	
Government-Wide Financial Statements: Statement of Net Position Statement of Activities	_
Fund Financial Statements:  Balance Sheet – Governmental Funds  Reconciliation of the Balance Sheet to the Statement of Net Position  Statement of Revenues, Expenditures and Changes in Fund Balance –	11
Governmental FundsReconciliation of the Statement of Revenues, Expenditures, and Changes in Fund Balance to the Statement of Activities	
Notes to Financial Statements	14-20
Required Supplementary Information	
Budgetary Comparison Schedule	21
Notes to the Required Supplementary Information	22
OTHER REPORT	
Independent Auditor's Report on Internal Control over Financial Reporting and on Compliance and Other Matters Based on an Audit of Financial Statements Performed in Accordance with Government Auditing Standards	23-24

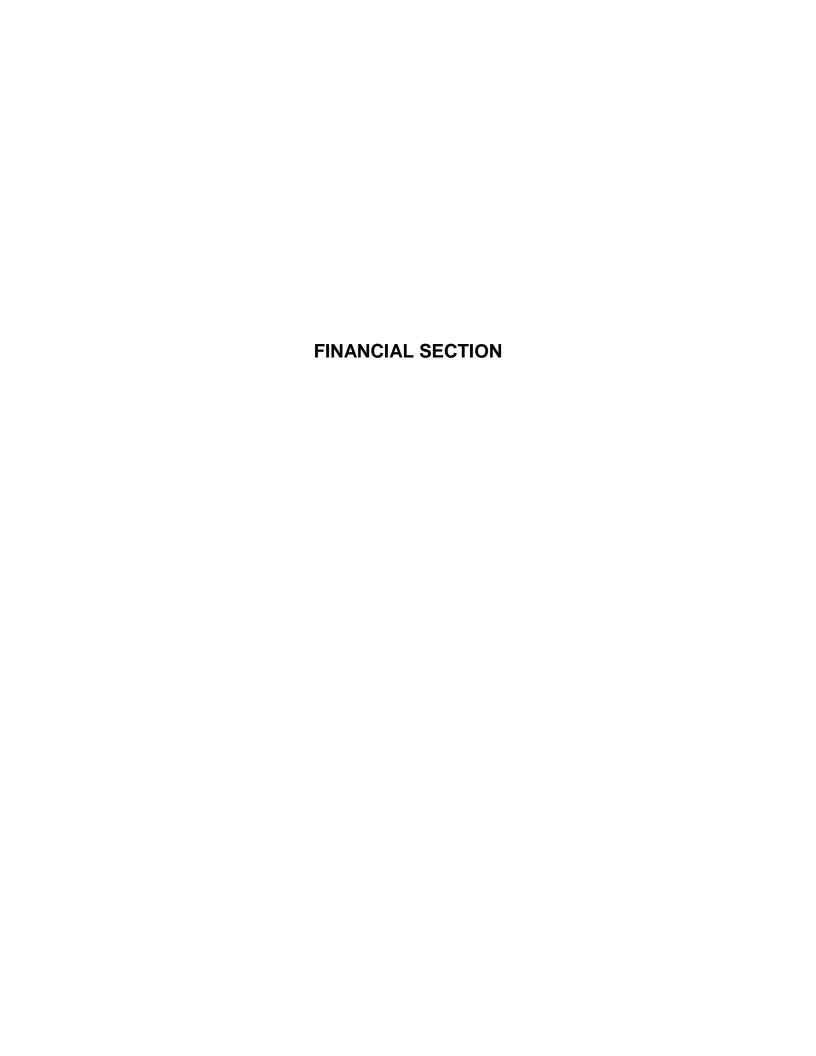


# Commission Membership

# For the Year Ended June 30, 2014

<u>Name</u>	Position	Term Expires
Brad Wagenknecht	Member Napa County Board of Supervisors	May 2016
Brian J. Kelly	Chair Public Member	May 2018
Joan Bennett	Vice Chair City Selection Committee	May 2015
Bill Dodd	Member Napa County Board of Supervisors	May 2018
Greg Pitts	Member City Selection Committee	May 2017
Juliana Inman	Member City Selection Committee	May 2017
Mark Luce	Alternate Member Napa County Board of Supervisors	May 2017
Gregory Rodeno	Alternate Member Public Member	May 2016









#### INDEPENDENT AUDITOR'S REPORT

Board of Commissioners Local Agency Formation Commission of Napa County Napa, California

#### **Report on the Financial Statements**

We have audited the accompanying financial statements of the Local Agency Formation Commission of Napa County (Commission), California, as of and for the year ended June 30, 2014, and the related notes to the financial statements.

#### Management's Responsibility for the Financial Statements

Management is responsible for the preparation and fair presentation of these financial statements in accordance with accounting principles generally accepted in the United States of America; this includes the design, implementation, and maintenance of internal control relevant to the preparation and fair presentation of financial statements that are free from material misstatement, whether due to fraud or error.

# **Auditor's Responsibility**

Our responsibility is to express opinions on these financial statements based on our audit. We conducted our audit in accordance with auditing standards generally accepted in the United States of America and the standards applicable to financial audits contained in *Government Auditing Standards*, issued by the Comptroller General of the United States. Those standards require that we plan and perform the audit to obtain reasonable assurance about whether the financial statements are free from material misstatement.

An audit involves performing procedures to obtain audit evidence about the amounts and disclosures in the financial statements. The procedures selected depend on the auditor's judgment, including the assessment of the risks of material misstatement of the financial statements, whether due to fraud or error. In making those risk assessments, the auditor considers internal control relevant to the entity's preparation and fair presentation of the financial statements in order to design audit procedures that are appropriate in the circumstances, but not for the purpose of expressing an opinion on the effectiveness of the entity's internal control. Accordingly, we express no such opinion. An audit also includes evaluating the appropriateness of accounting policies used and the reasonableness of significant accounting estimates made by management, as well as evaluating the overall presentation of the financial statements.

We believe that the audit evidence we have obtained is sufficient and appropriate to provide a basis for our audit opinion.

#### **Opinion**

In our opinion, the financial statements referred to above present fairly, in all material respects, the financial position of the Local Agency Formation Commission of Napa County, California, as of June 30, 2014, and the changes in financial position for the year then ended in accordance with accounting principles generally accepted in the United States of America.

Board of Commissioners Local Agency Formation Commission of Napa County

#### **Other Matters**

Required Supplementary Information

Accounting principles generally accepted in the United States of America require that the management's discussion and analysis and budgetary comparison information, as listed in the table of contents, be presented to supplement the basic financial statements. Such information, although not a part of the basic financial statements, is required by the Governmental Accounting Standards Board who considers it to be an essential part of financial reporting for placing the basic financial statements in an appropriate operational, economic, or historical context. We have applied certain limited procedures to the required supplementary information in accordance with auditing standards generally accepted in the United States of America, which consisted of inquiries of management about the methods of preparing the information and comparing the information for consistency with management's responses to our inquiries, the basic financial statements, and other knowledge we obtained during our audit of the basic financial statements. We do not express an opinion or provide any assurance on the information because the limited procedures do not provide us with sufficient evidence to express an opinion or provide any assurance.

#### Other Reporting Required by Government Auditing Standards

In accordance with *Government Auditing Standards*, we have also issued our report dated October 13, 2014 on our consideration of the Local Agency Formation Commission of Napa County's internal control over financial reporting and on our tests of its compliance with certain provisions of laws, regulations, contracts, and grant agreements and other matters. The purpose of that report is to describe the scope of our testing of internal control over financial reporting and compliance and the results of that testing, and not to provide an opinion on internal control over financial reporting or on compliance. That report is an integral part of an audit performed in accordance with *Government Auditing Standards* in considering Local Agency Formation Commission of Napa County's internal control over financial reporting and compliance.

Roseville, California October 13, 2014

Management's Discussion and Analysis

The Local Agency Formation Commission of Napa County (Commission) administers a section of California Government Code now known as the Cortese-Knox-Hertzberg Local Government Reorganization Act of 2000. The Commission is delegated regulatory and planning responsibilities to coordinate the logical formation and development of local agencies in a manner preserving agricultural and open-space resources, promoting the orderly extension of municipal services, and discouraging urban sprawl. Key duties include regulating boundary changes through annexations or detachments, approving city incorporations or disincorporations, and forming, consolidating, or dissolving special districts. The Commission is also responsible for preparing studies to inform its regulatory activities, including establishing and updating spheres of influence for all cities and special districts within its jurisdiction. Spheres are planning tools used by the Commission to designate the territory it believes represents the appropriate and probable future service area of the affected agency. All jurisdictional changes, such as annexations, must be consistent with the spheres of the affected agencies with limited exceptions. As of June 30, 2014, there are currently 23 cities and special districts subject to Commission jurisdiction in Napa County.

The Commission was first established in 1963 as an office within the County of Napa (County). From 1963 to 2000, 100% of the Commission's annual budget was funded by the County. On July 1, 2001, in conjunction with the enactment of the Cortese-Knox-Hertzberg Local Government Reorganization Act of 2000, the Commission became autonomous of the County in terms of fulfilling its statutory duties and responsibilities. This transition was highlighted by the Commission appointing its own executive officer and counsel as well as altering its funding to include contributions from the five cities in Napa County: American Canyon; Calistoga; Napa; St. Helena; and Yountville. The County is now responsible for funding 50% of the Commission's annual budget with the remaining portion divided among the five cities based on a locally adopted formula as provided under Government Code Section 56381.

This narrative overview and analysis of the financial activities for the fiscal year ending June 30, 2014, is offered by the Commission's manager, the Executive Officer, to provide greater context to the audit performed by the Commission's independent auditor, GALLINA LLP. Please read it in conjunction with the Commission's financial statements, which follow this section.

#### **OVERVIEW OF THE FINANCIAL STATEMENTS**

This discussion and analysis is intended to serve as an introduction to the Commission's basic financial statements. The following Statement of Net Position and Governmental Fund Balance Sheet, and the Statement of Activities and Governmental Fund Revenues, Expenditures and Changes in Fund Balance, provide information about the activities of the Commission. The financial statements also include various note disclosures, which further describe the Commission's activities.

#### **Government-Wide Statements**

The *government-wide financial statements* are designed to provide readers with a broad overview of the Commission's finances, in a manner similar to a private sector business.

The Statement of Net Position presents information on all of the Commission's assets and liabilities, with the difference between the two reported as *net position*.

The Statement of Activities presents information showing how the Commission's net position changed during the most recent fiscal year. All changes in net position are reported as soon as the underlying event giving rise to the change occurs, regardless of the timing of related cash flows. Thus revenues and expenses are reported in the statement for some items that will only result in cash flows in future fiscal periods (e.g. earned but unused vacation leave).

Management's Discussion and Analysis (continued)

### **Fund Financial Statements**

A *fund* is a grouping of related accounts used to maintain control over resources segregated for specific activities or objectives. The Commission, like other local governments, uses fund accounting to ensure and demonstrate compliance with finance-related legal requirements. Fund financial statements report essentially the same functions as those reported in the government-wide financial statements. However, unlike the government-wide financial statements, fund financial statements focus on *near-term inflows and outflows of spendable resources*, as well as on *balances of spendable resources* available at the end of the fiscal year.

Because the focus of governmental funds is narrower than government-wide financial statements, it is useful to compare the information presented. Both the governmental fund balance sheet and the governmental fund statement of revenues, expenditures, and changes in fund balance provide a reconciliation to facilitate the comparison between governmental funds and government wide statements.

#### Notes to Financial Statements

The notes provide additional information essential to a full understanding of the data provided in the government-wide and fund financial statements.

#### Required Supplementary Information (RSI)

RSI is presented concerning the Commission's General Fund budgetary schedule. The Commission adopts an annual appropriated budget for its General Fund. A budgetary comparison schedule has been provided for the General Fund to demonstrate compliance with this budget.

#### FINANCIAL ANALYSIS OF THE COMMISSION

#### Net Position

The Commission has presented its financial statements under the reporting model required by the Governmental Accounting Standards Board Statement No. 34 (GASB 34), Basic Financial Statements – and Management's Discussion and Analysis (MD&A) – for State and Local Governments.

Management's Discussion and Analysis (continued)

# Condensed Statement of Net Position As of June 30,

	2014	2013	\	/ariance
Current assets	\$ 225,036	\$ 195,627	\$	29,409
Noncurrent assets		3,933		(3,933)
Total Assets	 225,036	199,560		25,476
Current liabilities	16,982	15,376		1,606
Long term liabilities	12,634	40,203		(27,569)
Total Liabilities	 29,616	55,579		(25,963)
Net assets:				
Net investments in				
capital assets		3,933		(3,933)
Unrestricted	195,420	140,048		55,372
<b>Total Net Position</b>	\$ 195,420	\$ 143,981	\$	51,439
				· · · · · · · · · · · · · · · · · · ·

State law requires the County and the five cities of Napa County fund the Commission's budget each year. The Commission is also authorized to establish and collect fees for purposes of offsetting agency contributions. It is also the practice of the Commission to make use of its unrestricted fund balance to help cover operating costs to help minimize the fiscal impact on local agencies as long as the balance does not fall below the equivalent of three months of operating expenses. This practice of using the unrestricted fund balance to help cover operating costs occasionally results in budgeting an operating shortfall. For the fiscal year ending June 30, 2014, the Commission budgeted an operating shortfall of (\$36,863). The actual operating net was a surplus of \$51,439 primarily due to the short term vacancy of the Executive Officer during the year.

#### Changes in Net Position

The government-wide financial statement presented on the following page represents an analysis of the Commission's governmental activities. It should be noted that *Intergovernmental Revenues* represent the amount each agency was required to contribute to the Commission's budget. The sum of these contributions and the fund balance at the beginning of the fiscal year must sum to the adopted budget.

Management's Discussion and Analysis (continued)

# Condensed Statement of Activities For the Fiscal Year Ended June 30,

	2014	2013	Variance
Revenues			
Intergovernmental	\$ 419,350	\$ 409,574	\$ 9,776
Planning fees	31,863	23,578	8,285
Other	1,514	180	1,334
Interest income		1,985	(1,985)
Total Revenues	452,727	435,317	17,410
Expenses			
Salaries and benefits	207,187	312,541	105,354
Services and supplies	190,168	102,515	(87,653)
Depreciation	3,933	 3,931	(2)
Total Expenses	401,288	418,987	17,699
Change in Net Position	51,439	16,330	35,109
Net Position - Beginning of Year	 143,981	 127,651	16,330
Net Position - End of Year	\$ 195,420	\$ 143,981	\$ 51,439

#### Financial Analysis of the Commission's Governmental Fund

As noted earlier, fund accounting is used by the Commission to ensure and demonstrate compliance with finance-related legal requirements.

For the fiscal year ending June 30, 2014, the Commission reported an ending fund balance of \$208,054 for an increase of \$27,803 from the prior year.

#### **BUDGETARY HIGHLIGHTS**

The Commission practices bottom-line accounting, giving management the discretion to use excess funds in one account to offset deficits in other accounts. This allows management to minimize the fiscal impact of unanticipated increases in salaries and benefits by controlling spending in other accounts.

#### **CAPITAL ASSETS**

During fiscal year 2008-2009, the Commission purchased an electronic document management system with a cost of \$19,657. This asset is being depreciated over an estimated useful life of 5 years, using the straight-line depreciation method, and therefore is fully depreciated in fiscal year 2013-14.

#### **DEBT ADMINISTRATION**

With the close of the fiscal year on June 30, 2014, the Commission did not have any long-term obligations outstanding, except for compensated absences totaling \$6,902.

Management's Discussion and Analysis (continued)


## **ECONOMIC FACTORS AND NEXT YEAR'S BUDGET**

The Commission is committed to fulfilling its state-mandated mission with as little fiscal impact on local agencies as possible. In preparing the budget for fiscal year 2014-2015 the Commission used a spending baseline to estimate how much it would cost to continue the level of its activities and services at next year's price for labor and supplies. The Commission's adopted fiscal year 2014-2015 budget is \$456,560, an overall percentage increase of 2% from prior year's original adopted budget based on prior year actuals combined with inflationary increases.


#### **CONTACTING THE COMMISSION**

This financial report is designed to provide a general overview of the Commission's finances for all those interested. Through a memorandum of understanding, the County provides certain management and administrative functions, including financial management and accounting. Questions concerning any of the information provided in this report or requests for additional financial information should be addressed to:

Local Agency Formation Commission of Napa County 1030 Seminary Street, Suite B Napa, California, 94559







# Statement of Net Position June 30, 2014

Assets	
Cash in County Treasury	\$ 222,936
Imprest cash	100
Deposits with others	2,000
Total Assets	 225,036
Liabilities	
Accounts payable	1,308
Accrued salaries	15,674
Compensated absences:	•
Due within one year	5,732
Due after one year	6,902
Total Liabilities	29,616
Net Position	
Unrestricted	195,420
Total Net Position	\$ 195,420

# Statement of Activities For the Year Ended June 30, 2014

Expenses	
Salaries and benefits	\$ 207,187
Services and supplies	190,168
Depreciation expense	3,933
Total Expenses	 401,288
Program Revenues	
Intergovernmental revenues:	
County of Napa	209,675
Other governmental agencies	209,675
Planning fees	 31,863
Total Program Revenues	 451,213
Net Program Revenue (Expense)	49,925
General Revenues	
Interest income	 1,514
Change in Net Position	51,439
	•
Net Position - Beginning of Year	 143,981
Net Position - End of Year	\$ 195,420

Balance Sheet Governmental Funds June 30, 2014

Assets	
Cash in County Treasury	\$ 222,936
Imprest cash	100
Deposits with others	2,000
Total Assets	\$ 225,036
Liabilities	
Accounts payable	\$ 1,308
Accrued salaries	15,674
Total Liabilities	 16,982
Fund Balance	
Assigned	19,657
Unassigned	 188,397
Total Fund Balance	 208,054
Total Liabilities and Fund Balance	\$ 225,036

Reconciliation of the Balance Sheet to the Statement of Net Position June 30, 2014

Fund balance - total governmental funds	\$ 208,054
Amounts reported for governmental activities in the statement of net position are different because:	
Compensated absences payables are not due and payable in the current period and, therefore, are not reported in the governmental funds.	 (12,634)
Net Position of Governmental Activities	\$ 195,420

Statement of Revenues, Expenditures and Changes in Fund Balance Governmental Funds For the Year Ended June 30, 2014

Revenues	
Intergovernmental revenues:	
County of Napa	\$ 209,675
Other governmental agencies	209,675
Planning fees	31,863
Interest income	1,514
Total Revenues	452,727
Expenditures	
Salaries and benefits	234,756
Services and supplies	190,168
Total Expenditures	424,924
Change in Fund Balance	27,803
	400.054
Fund Balance - Beginning of Year	180,251_
Fund Balance - End of Year	\$ 208,054

Reconciliation of the Statement of Revenues, Expenditures, and Changes in Fund Balance to the Statement of Activities
For the Year Ended June 30, 2014

Net Change to Fund Balance - Total Governmental Funds	\$ 27,803
Amounts reported for governmental activities in the statement of activities are different because:	
Changes in compensated absences reported in the statement of activities do not require the use of current financial resources and, therefore, are not reported as expenditures in governmental funds.	27,569
Governmental funds report capital outlays as expenditures. However, in the statement of activities the cost of those assets is allocated over their estimated useful lives and reported as depreciation expense.	 (3,933)
Change in Net Position of Governmental Activities	\$ 51,439

Notes to Financial Statements June 30, 2014

#### NOTE 1: SUMMARY OF SIGNIFICANT ACCOUNTING POLICIES

#### A. Reporting Entity

The Local Agency Formation Commission of Napa County (Commission) was created in 1963 by the California Legislature to encourage the orderly formation and development of local agencies, promote the efficient extension of municipal services, and protect against the premature conversion of agricultural and open-space lands. In 2001, following the enactment of the Cortese-Knox-Hertzberg Local Government Reorganization Act of 2000, the Commission became an independent agency separate from Napa County. As of June 30, 2014, there are 23 cities and special districts under the jurisdiction of the Commission in Napa County.

The Commission is comprised of five regular and three alternate members. Each member is appointed pursuant to California Government Code Section 56000 et. Seq. and represents one of the following three interests:

- County Members: Two regular and one alternate member represent Napa County. These members are Board of Supervisors. Appointments are made by the Board of Supervisors.
- City Members: Two regular and one alternate member represent the five cities in Napa County. The members are mayors or council members. Appointments are made by the City Selection Committee.
- Public Members: One regular and one alternate member represent the general public. Appointments
  are made by the county and city members on the Commission.

The Commission includes all activities (operations of its administrative staff and commission officers) considered to be a part of the Commission. The Commission reviewed the criteria developed by the Governmental Accounting Standards Board (GASB) in its issuance of Statement No. 14, relating to the financial reporting entity to determine whether the Commission is financially accountable for other entities. The Commission has determined that no other outside entity meets the above criteria, and therefore, no agency has been included as a component unit in the financial statements. In addition, the Commission is not aware of any entity that would be financially accountable for the Commission that would result in the Commission being considered a component unit of that entity.

#### B. Basis of Presentation and Accounting

#### Government-Wide Statements

The statement of net position and statement of activities display information about the primary government (Commission). These statements include the financial activities of the overall Commission.

The statement of activities presents a comparison between direct expenses and program revenues for the Commission's governmental activity. Direct expenses are those that are specifically associated with the Commission. Program revenues include grants and contributions that are restricted to meeting the operational or capital requirements of the Commission. Revenues that are not classified as program revenues, including all taxes and investment income, are presented as general revenues.

Notes to Financial Statements June 30, 2014

#### NOTE 1: SUMMARY OF SIGNIFICANT ACCOUNTING POLICIES (CONTINUED)

#### B. Basis of Presentation and Accounting (continued)

Government-Wide Statements (continued)

The government-wide financial statements are reported using the economic resources measurement focus and the accrual basis of accounting. Revenues are recorded when earned and expenses are recorded when a liability is incurred, regardless of when the related cash flows take place. Nonexchange transactions in which the Commission gives (or receives) value without directly receiving (or giving) equal value in exchange, including grants. Revenues from grants are recognized in the fiscal year in which all eligible requirements have been satisfied. No grants have been received or are anticipated to be received in the near future.

When both restricted and unrestricted net position are available, restricted resources are used before non-restricted resources.

#### Fund Financial Statements

Governmental fund financial statements are reported using the current financial resources measurement focus and the modified accrual basis of accounting. Revenues are recognized when measurable and available ("susceptible to accrual"). Taxes, interest, certain state and federal grants, and charges for services revenues are accrued when their receipt occurs within sixty days after the end of the accounting period so as to be measurable and available. Expenditures generally are recorded when a liability is incurred, as under accrual accounting. However, debt service expenditures, as well as expenditures related to compensated absences, are recorded only when payment is due.

The General Fund is the Commission's primary operating fund. It accounts for all financial resources of the general government.

#### C. Capital Assets

Capital assets are recorded at historical cost or estimated historical cost if actual historical cost is not available. Contributed fixed assets are valued at their estimated fair market value on the date contributed. The Commission defines capital assets as assets with an initial, individual cost of more than \$5,000 and an estimated useful life in excess of one year. Capital assets used in operations are depreciated using the straight-line method over their estimated useful lives in the government-wide statements. Depreciation begins on the first day of the fiscal year following the period the asset is placed in service and ends in the fiscal year that it is retired from service or is fully depreciated.

#### D. Compensated Absences

Earned vacation may be accumulated up to a maximum of 536 hours by management personnel. Supervisory employees may accumulate up to 416 hours vacation. The following chart is to be used for unused vacation benefits accrual by all other personnel.

Year of Continuous	Maximum Accrual of
Commission Service	Unused Vacation Benefits
Years 1 through 3 Years 4 through 10 Years 11 or more	240 maximum hours 300 maximum hours 400 maximum hours

Notes to Financial Statements June 30, 2014

## NOTE 1: SUMMARY OF SIGNIFICANT ACCOUNTING POLICIES (CONTINUED)

#### D. Compensated Absences (continued)

The Commission accounts for compensated absences in accordance with Governmental Accounting Standards Board Statement No. 16 *Accounting for Compensated Absences*. The earned vacation is payable upon termination and is reported at the current balance of the liability. There is no payout of sick leave upon termination from the Commission.

#### E. Use of Estimates

The preparation of financial statements in conformity with generally accepted accounting principles requires management to make estimates and assumptions that affect certain reported amounts and disclosures. Accordingly, actual results could differ from those estimates.

#### NOTE 2: CASH

Cash at June 30, 2014 consisted of the following:

Cash in County Treasury	\$ 222,936
Imprest cash	 100
	\$ 223,036

The Commission maintains all of its cash and investments with the Napa County Treasurer in an investment pool. On a quarterly basis the Treasurer allocates interest to participants based upon their average daily balances. Required disclosure information regarding categorization of investments and other deposit and investment risk disclosures can be found in the County's financial statements. Napa County's financial statements may be obtained by contacting Napa County's Auditor-Controller's office at 1195 Third Street, Room B-10, Napa, California 94559. The Napa County Treasury Oversight Committee oversees the Treasurer's investments and policies.

Required disclosures for the Commission's deposit and investment risks at June 30, 2014, were as follows:

Credit risk Not rated
Custodial risk Not applicable
Concentration of credit risk Not applicable
Interest rate risk Not available

Investments held in the County's investment pool are available on demand and are stated at cost plus accrued interest, which approximates fair value.

Notes to Financial Statements June 30, 2014

# NOTE 3: CAPITAL ASSETS

Changes in capital assets during the year ended June 30, 2014 were as follows:

	Balance ly 1, 2013	A	Retirements	Balance ments June 30, 20		
Capital assets, being depreciated: Equipment	\$ 19,657	\$		\$	\$	19,657
Less accumulated depreciation for: Equipment	(15,724)		(3,933)			(19,657)
Capital assets, net	\$ 3,933	\$	(3,933)	\$	\$	

#### NOTE 4: LONG-TERM LIABILITIES

The following is a summary of long-term liability activity of the Commission for the year ended June 30, 2014:

	Balance July 1, 2013 Addition				Ret	irements	_	alance e 30, 2014	Amount Due Within One Year		
Compensated Absences	\$	40,203	\$	7,667	\$	35,236	\$	12,634	\$	5,732	

## NOTE 5: **NET POSITION/FUND BALANCE**

#### **Net Position**

Net position comprises the various net earnings from operating and non-operating revenues, expenses and capital contributions. Net position is classified in the following three components: net investment in capital assets, net position – restricted, and net position – unrestricted. The Commission reports net investment in capital assets and net position – unrestricted balances. Net investment in capital assets consists of all capital assets, net of accumulated depreciation and reduced by outstanding debt that is attributable to the acquisition, construction and improvement of those assets. Unrestricted net position consists of all other net position not included in the above categories.

Notes to Financial Statements June 30, 2014

#### NOTE 5: NET POSITION/FUND BALANCE (CONTINUED)

#### **Fund Balance**

Governmental funds report fund balance in classifications based primarily on the extent to which the Commission is bound to honor constraints on the specific purposes for which amounts in the funds can be spent. As of June 30, 2014, fund balances for governmental funds are made up of the following:

- Nonspendable fund balance amounts that are not in spendable form (such as inventory) or are required to be maintained intact.
- Restricted fund balance amount constrained to specific purposes by their providers (such as
  grantors, bondholders, and higher levels of government), through constitutional provisions, or by
  enabling legislation.
- Committed fund balance amounts constrained to specific purposes by the Commission itself, using
  its highest level of decision-making authority. To be reported as committed, amounts cannot be used
  for any other purpose unless the Commission takes the same highest level of action to remove or
  change the constraint.
- Assigned fund balance amounts the Commission intends to use for a specific purpose. Intent can
  be expressed by the Commission's board or by an official or body to which the Commission's board
  delegates the authority.
- Unassigned fund balance amounts that are available for any purpose. Positive amounts are reported only in the general fund.

The Commission's board establishes (and modifies or rescinds) fund balance commitments by adopting a final budget no later than June 15<sup>th</sup> and approving amendments as needed throughout the fiscal year. A fund balance commitment is further indicated in the budget document as a designation or commitment of the fund (such as for special incentives).

In circumstances when an expenditure is made for a purpose for which amounts are available in multiple fund balance classifications, fund balance is generally depleted in the order of restricted, committed, assigned, and unassigned.

The Commission strives to maintain an unassigned fund balance to be used for unanticipated emergencies of approximately three months of expenditures.

#### NOTE 6: RELATED PARTY TRANSACTIONS

During the fiscal year ended June 30, 2014, the Commission paid Napa County, a related party, \$58,973 for legal, personnel, and other support services.

In addition, the Commission received \$209,675 during the fiscal year ended June 30, 2014, from Napa County, a related party, pursuant to Government Code Section 56381. The County provides half of the intergovernmental revenue to the Commission. The other half is funded by City of Napa, City of St. Helena, City of American Canyon, City of Calistoga and Town of Yountville.

Notes to Financial Statements June 30, 2014

#### NOTE 7: OTHER POST-EMPLOYMENT BENEFITS (OPEB)

The Commission contributes to the County of Napa's other post-employment benefits (OPEB) plan as a cost-sharing participant. All eligible employees of the Commission participate as County employees in the plan. The plan provides healthcare insurance benefits to eligible retirees. Benefit provisions are established and may be amended by the County. Retiree medical benefits are provided through the California Public Employees' Retirement System healthcare program.

During the fiscal year ended June 30, 2014, the Commission's contributions were \$12,166. Additional information and required disclosures can be obtained from the County's audited financial statements, available from the Auditor-Controller's Office.

#### NOTE 8: **DEFINED BENEFIT PENSION PLAN**

The Commission contributes to the County of Napa's retirement plan as a cost-sharing participant. All full-time employees of the Commission participate as County employees in which the County contributes to the California Public Employees' Retirement System (PERS), an agent multiple-employer public employee defined benefit pension plan. PERS provides retirement and disability benefits, annual cost-of-living adjustments, and death benefits to plan members and beneficiaries. PERS acts as a common investment and administrative agent for participating public entities within the State of California. Benefit provisions and all other requirements are established by state statute. Copies of PERS annual financial reports may be obtained from their Executive Office located at 400 P Street, Sacramento, California 95814.

During the fiscal year ended June 30, 2014, the Commission's contributions were \$28,257. Additional information and required disclosures can be obtained from the County's audited financial statements, available from the Auditor-Controller's Office.

#### NOTE 9: **OPERATING LEASE**

The Commission is committed under a non-cancelable operating lease for photocopy machines. The minimum future lease commitments are as follows:

Fiscal Year	
Ending	
June 30,	Amount
2015	\$ 4,000
	\$ 4,000

Rent expenditures were \$5,685 for the year ended June 30, 2014.

Notes to Financial Statements June 30, 2014

# NOTE 10: **RISK MANAGEMENT**

The Commission is exposed to various risks of loss related to torts; theft of, damage to, and destruction of assets; errors and omissions; injuries to employees; and natural disasters. The Commission participates in Napa County's risk pool. Information about coverage can be found in the County's basic financial statements.





Budgetary Comparison Schedule For the Year Ended June 30, 2014

	Original Budget			Final Budget		Actual	Variance with Final Budget					
Revenues												
Intergovernmental revenues	\$	422,437	\$	422,437	\$	419,350	\$	(3,087)				
Interest income		3,000		3,000		1,514		(1,486)				
Planning fees		10,500		10,500		31,863		21,363				
Total Revenues		435,937		435,937		452,727		16,790				
Expenditures												
Salaries and benefits		329,236		272,736		234,756		37,980				
Services and supplies		119,564		200,064		190,168		9,896				
Depreciation		3,931		3,931		3,933		(2)				
Total Expenditures		452,731		476,731		428,857		47,874				
Change in Fund Balance	\$	(16,794)	\$	(40,794)		23,870	\$	64,664				
Fund Balance - Beginning of Year						180,251						
Fund Balance - End of Year					\$	204,121						
Explanation of Differences between Budgetary Outflows and USGAAP Expenditures:												
Uses/outflows of resources: Actual amounts (budgetary basis) "total experience from the budgetary comparison schedule	\$	428,857										
					•	,						
Differences - budget to USGAAP:		(3.033)										
Depreciation expense						(3,933)						
Total expenditures as reported on the statemen	t of r	evenues, ex	pendi	tures								
and changes in fund balance					\$	424,924						

Notes to the Required Supplementary Information For the Year Ended June 30, 2014


#### **BUDGET AND BUDGETARY REPORTING**

The Commission prepares and legally adopts a final budget on or before June 15<sup>th</sup> of each fiscal year.

After the budget is approved, the appropriations can be added to, subtracted from or changed only by Commission resolution. All such changes must be within the revenues and reserves estimated as available in the final budget or within revised revenue estimates as approved by the Commission.

An operating budget is adopted each fiscal year on the modified accrual basis. Additionally, encumbrance accounting is utilized to assure effective budgetary control. Encumbrances outstanding at year end represent the estimated amount of the expenditures ultimately to result if the unperformed contracts in process at year end are completed or purchase commitments satisfied. Such year end encumbrances are reported as reservations of fund balances and do not constitute expenditures or liabilities because the commitments will be honored during the subsequent year and included in the subsequent year's budget. Unencumbered appropriations lapse at year end. Budgets are prepared using generally accepted accounting principles.

The legal level of budgetary control (the level on which expenditures may not legally exceed appropriations) is at the object level. Object levels of expenditures are as follows: salaries and benefits, services and supplies, and other charges.







# INDEPENDENT AUDITOR'S REPORT ON INTERNAL CONTROL OVER FINANCIAL REPORTING AND ON COMPLIANCE AND OTHER MATTERS BASED ON AN AUDIT OF FINANCIAL STATEMENTS PERFORMED IN ACCORDANCE WITH GOVERNMENT AUDITING STANDARDS

Board of Commissioners Local Agency Formation Commission of Napa County Napa, California

We have audited the financial statements of the Local Agency Formation Commission of Napa County (Commission) as of and for the year ended June 30, 2014, and have issued our report thereon dated October 13, 2014. We conducted our audit in accordance with auditing standards generally accepted in the United States of America and the standards applicable to financial audits contained in *Government Auditing Standards*, issued by the Comptroller General of the United States.

#### **Internal Control Over Financial Reporting**

In planning and performing our audit, we considered the Commission's internal control over financial reporting as a basis for designing our auditing procedures for the purpose of expressing our opinion on the financial statements, but not for the purpose of expressing our opinion on the effectiveness of the Commission's internal control over financial reporting. Accordingly, we do not express an opinion on the effectiveness of the Commission's internal control over financial reporting.

A deficiency in internal control exists when the design or operation of a control does not allow management or employees, in the normal course of performing their assigned functions, to prevent, or detect and correct misstatements on a timely basis. A material weakness is a deficiency, or combination of deficiencies, in internal control, such that there is a reasonable possibility that a material misstatement of the Commission's financial statements will not be prevented, or detected and corrected on a timely basis.

Our consideration of internal control over financial reporting was for the limited purpose described in the first paragraph of this section and was not designed to identify all deficiencies in internal control over financial reporting that might be deficiencies, significant deficiencies or material weaknesses. We did not identify any deficiencies in internal control over financial reporting that we consider to be material weaknesses, as defined above.

#### **Compliance and Other Matters**

As part of obtaining reasonable assurance about whether the Commission's financial statements are free of material misstatement, we performed tests of its compliance with certain provisions of laws, regulations, contracts, and grant agreements, noncompliance with which could have a direct and material effect on the determination of financial statement amounts. However, providing an opinion on compliance with those provisions was not an objective of our audit, and accordingly, we do not express such an opinion. The results of our tests disclosed no instances of noncompliance or other matters that are required to be reported under *Government Auditing Standards*.

Board of Commissioners Local Agency Formation Commission of Napa County

# **Purpose of this Report**

The purpose of this report is solely to describe the scope of our testing of internal control and compliance and the results of that testing, and not to provide an opinion on the effectiveness of the entity's internal control or on compliance. This report is an integral part of an audit performed in accordance with *Government Auditing Standards* in considering the entity's internal control and compliance. Accordingly, this communication is not suitable for any other purpose.

Roseville, California October 13, 2014



October 13, 2014

To the Board of Commissioners Local Agency Formation Commission of Napa County Napa, California

We have audited the financial statements of the Local Agency Formation Commission of Napa County for the year ended June 30, 2014. Professional standards require that we provide you with information about our responsibilities under generally accepted auditing standards and, *Government Auditing Standards* as well as certain information related to the planned scope and timing of our audit. We have communicated such information in our letter to you dated May 15, 2014. Professional standards also require that we communicate to you the following information related to our audit.

# Significant Audit Findings

Qualitative Aspects of Accounting Practices

Management is responsible for the selection and use of appropriate accounting policies. The significant accounting policies used by Local Agency Formation Commission of Napa County are described in Note 1 to the financial statements. No new accounting policies were adopted and the application of existing policies was not changed during the year ended June 30, 2014. We noted no transactions entered into by the governmental unit during the year for which there is a lack of authoritative guidance or consensus. All significant transactions have been recognized in the financial statements in the proper period.

Accounting estimates are an integral part of the financial statements prepared by management and are based on management's knowledge and experience about past and current events and assumptions about future events. Certain accounting estimates are particularly sensitive because of their significance to the financial statements and because of the possibility that future events affecting them may differ significantly from those expected. We noted no sensitive estimates affecting the financial statements.

The financial statement disclosures are neutral, consistent, and clear.

Difficulties Encountered in Performing the Audit

We encountered no significant difficulties in dealing with management in performing and completing our audit.

Corrected and Uncorrected Misstatements

Professional standards require us to accumulate all known and likely misstatements identified during the audit, other than those that are clearly trivial, and communicate them to the appropriate level of management. No such misstatements were noted during the course of the audit.

#### Disagreements with Management

For purposes of this letter, a disagreement with management is a financial accounting, reporting, or auditing matter, whether or not resolved to our satisfaction, that could be significant to the financial statements or the auditor's report. We are pleased to report that no such disagreements arose during the course of our audit.

#### Management Representations

We have requested certain representations from management that are included in the management representation letter dated October 14, 2014.

#### Management Consultations with Other Independent Accountants

In some cases, management may decide to consult with other accountants about auditing and accounting matters, similar to obtaining a "second opinion" on certain situations. If a consultation involves application of an accounting principle to the governmental unit's financial statements or a determination of the type of auditor's opinion that may be expressed on those statements, our professional standards require the consulting accountant to check with us to determine that the consultant has all the relevant facts. To our knowledge, there were no such consultations with other accountants.

# Other Audit Findings or Issues

We generally discuss a variety of matters, including the application of accounting principles and auditing standards, with management each year prior to retention as the governmental unit's auditors. However, these discussions occurred in the normal course of our professional relationship and our responses were not a condition to our retention.

#### Other Matters

With respect to the supplementary information accompanying the financial statements, we made certain inquiries of management and evaluated the form, content, and methods of preparing the information to determine that the information complies with accounting principles generally accepted in the United States of America, the method of preparing it has not changed from the prior period, and the information is appropriate and complete in relation to our audit of the financial statements. We compared and reconciled the supplementary information to the underlying accounting records used to prepare the financial statements or to the financial statements themselves.

This information is intended solely for the use of the Board of Commissioners and management of Local Agency Formation Commission of Napa County and is not intended to be, and should not be, used by anyone other than these specified parties.

Very truly yours,

Roseville, California

# LAFCO Financial Summary For the Past 13 Years

	<u>2002</u>	<u>2003</u>	<u>2004</u>	<u>2005</u>	<u>2006</u>	<u>2007</u>	<u>2008</u>	<u>2009</u>	<u>2010</u>	<u>2011</u>	<u>2012</u>	<u>2013</u>	<u>2014</u>
Revenues Expenses	\$ 371,817 220,378	\$ 273,774 \$ 261,803	330,510 342,558	\$ 331,580 \$ 366,056	\$ 363,529 300,653	\$ 329,214 292,636	\$ 289,341 283,622	\$ 379,499 \$ 389,688	330,942 \$ 373,993	386,070 \$ 385,677	394,658 \$ 404,358	435,317 \$ 414,578	452,727 424,924
Surplus/Deficit	\$ 151,439	\$ 11,971 \$	(12,048)	\$ (34,476)	\$ 62,876	\$ 36,578	\$ 5,719	\$ (10,189) \$	(43,051) \$	393 \$	(9,700) \$	20,739 \$	27,803
Fund Balance: Beginning Fund Balance Surplus/Deficit 6/30	\$ - 151,439	\$ 151,439 \$ 11,971	163,410 (12,048)	\$ 151,362 § (34,476)	\$ 116,886 62,876	\$ 179,762 36,578	\$ 216,340 5,719	\$ 222,059 \$ (10,189)	211,870 \$ (43,051)	168,819 \$ 393	169,212 \$ (9,700)	159,512 \$ 20,739	180,251 27,803
Ending Fund Balance	\$ 151,439	\$ 163,410 \$	151,362	\$ 116,886	\$ 179,762	\$ 216,340	\$ 222,059	\$ 211,870 \$	168,819 \$	169,212 \$	159,512 \$	180,251 \$	208,054
Breakdown of Fund Balance: Professional Services Operating Reserve Petty Cash Reserve Equipment Replacement Reserve Future Projects Reserve for Encumbrances	\$ 100,000 22,462 - - - -	\$ 100,000 \$ 22,462	22,462 - - - - 4,000	\$ 100,000 \$ 11,983 - - - 4,803	\$ 50,000 35,174 - - - 165	\$ 50,000 36,978 - - - -	\$ 50,000 37,879 - - 55,000	\$ 50,000 \$ 40,594	- \$ - 100 3,931 -	- \$ - 100 7,862 - -	- \$ - 100 11,793 -	- \$ - 100 15,724 -	- 100 19,557 - -
Available Fund Balance	28,977	40,948	24,900	100	94,423	129,362	79,180	121,276	164,788	161,250	147,619	164,427	188,397
Total Fund Balance	\$ 151,439	\$ 163,410 \$	151,362	\$ 116,886	\$ 179,762	\$ 216,340	\$ 222,059	\$ 211,870 \$	168,819 \$	169,212 \$	159,512 \$	180,251 \$	208,054

